## A Taxonomical, Morphological and Pharmacological Review of Marrubium vulgare L., An Old Medicinal Plant in Iran

Ahvazi M (Ph.D. Student)<sup>1</sup>, Balali GR (Ph.D.)<sup>1\*</sup>, Jamzad Z (Ph.D.)<sup>2</sup>, Saeidi H (Ph.D.)<sup>1</sup>

1- Department of Biology, University of Isfahan, Isfahan, Iran
2- Research Institute of Forest and Rangelands, Tehran, Iran
\* Corresponding author: Department of Biology, University of Isfahan, Post code: 81746-73441
Tel: +98-313-7932493, Fax: +98-313-7932456
E-mail: rbalali@sci.ui.ac.ir

**Received:** 28 Dec. 2016

Accepted: 15 May 2017

#### Abstract

*Marrubium vulgare* L. (common name: Horehound, hoarhound) is one of the medicinal plants which has been used in the treatment of stomach, arrhythmia, asthma, jaundice, lung diseases and liver disorders in Iranian traditional medicine. Other properties are expectorant, antispasmodic, tonic, anti-infective agent and externally, it has been used in ulcers and wounds. Flowers in *M. vulgare* generally appear in early spring and regularly visited by readily nectar gathering bees. The plant is a good candidate for phytoremediation of Hg contaminated soils. Previous phytochemical studies showed the presence of alkaloids, lactones, steroids, flavonoids, tannins, phenylpropanoid esters, and diterpenoids in *M. vulgare*. In this review we focused on the several aspects of taxonomy, morphology, chemical composition and traditional medicine of horehound.

Keywords: Ethnobotany, Marrubium vulgare, Medicinal plant, Phytochemistry, Taxonomy

## Introduction

The Lamiaceae Martinov (=Labiatae Adans., the mint family) has a word-wide distribution with more than 7200 species across approximately 240 genera [1]. The genus *Marrubium* (Lamiaceae) is comprised of about 49 accepted species.

Some of the species within Marrubium such as M. vulgare are used as medicinal plant traditionally [2]. M. vulgare L. (horehound) has been known as a native species for Asia, Europe and north of Africa [2, 3]. Horehound has been used as an expectorant cough remedy since ancient Egyptian times. Its name comes from the word hoary, due to the white hairs that cover horehound leaves, and hound, because it was used in ancient Greek medicine to treat bites from rabid dogs. Horehound is used in Indian Ayurvedic medicine to treat acute or chronic bronchitis and whooping cough. In Germany, horehound is used to treat dyspeptic complaints such as feeling of repletion, flatulence and loss of appetite. It is also used for catarrh of the respiratory tract as a component of some antitussive and expectorant drugs. It is a common expectorant component of European made herbal cough remedies [4]. In a survey, an aqueous extract of *M. vulgare* showed anti-diabetic activity and effects on body weight properties [5]. The major chemical components of *M.vulgare* are β- Cariophyllene (11 to 32%), Germacerene-D (9 to 20%),  $\beta$ -Bisabolene (25%), (E)- $\beta$ -Farnesene (8 to 11%), Carvacrol (14%), β-Citronellol (8-9%), E-Caryophyllene (25%),  $\delta$ -Amorphene (10%),  $\gamma$ -Eudesmol (11%).

## Taxonomy Plant name

Horehound, hoarhound is the most wellknown English common name for this genus and common white horehound is English name for *M. vulgare* in all of the distribution areas in the world and is a synonym name of *M. ballotoides* Boiss. & Bal. [6, 7, 8, 9, 10]. It is known with other regional names in different parts of the world such as: **Persian**= Faracion, Ghandnaye kohi, Shenar,

Oftan-Sar, Korar [7, 9, 10, 11].

Grecian= Faracin, Berson [11].

Romanic= Madroptim [11].

Indian= Faracim, Shafar, shevir [10].

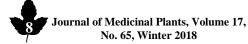
**Arabic**= Hashish el Kalb, Algama, Sogafol-Arz, Sharir [9, 10, 11, 12].

French: Marrube blanc [13].

**Germany:** Mauerandron, Weisse andorn, Andorn [13].

#### **Botany**

The genus *Marrubium* L. belongs to Lamioideae subfamily. In the plant list data base (http://www.theplantlist.org) there are 120 scientific plant names of species rank for the genus *Marrubium*, of these 49 are accepted species names. The genus is distributed in temperate regions of Europe, North Africa and Asia to western China with a few species naturalized in North and South America [14]. Many species of the Lamiaceae family are considered of high importance because of their uses in medicine, culinary, and cosmetics [15]. *Marrubium* is present in Iran with 11 species from which only one is endemic (*M. procerum*)



Bunge) [16, 17]. Most *Marrubium* species are distributed in steppes, arid and semiarid areas of Iran. *M. vulgare* L. is a perennial subshrub, C3, herbaceous plant, reproduces by seeds and 2n = 34 [3, 18].

#### Morphology

Herbaceous, erect and ascending, perennial with bases subshrub stem becoming sublignescent; stems usually branched to form a rounded bushy plant; up to 100 cm tall, 20-100 cm wide. A tough, woody, branched taproot or having numerous fibrous lateral roots. Stems have 20-100 cm tall, are quadrangular except in old sublignescent growth. Leaves arranged opposite along stem, decussate. Leaf blades broadly ovate, oval, suborbicular, or subreniform; 1-4 cm or up to 6 cm long, 1-5 cm wide, acute to rounded or truncate at apex, acute to cordate at base, strongly corrugate and rugose, margins crenate to dentate, pubescent above, gray-green above, cinereous-lanate beneath, veins prominent on lower surface; lower leaves on pedicels equaling blade or shorter, upper leaves subsessile. Inflorescence in axils of upper leaves; flowers sessile and crowded in dense whorls, these axillary subglobose multiflowered verticals forming interrupted spikes along stem; often subtended by leaves. Calyx is tubular, 3-6 mm long at anthesis, larger in fruit, 5-10 veined; short soft-hairy, 10-toothed, each tooth with a small hooked spine/bristle, recurved at maturity, alternately long and short; calyx spreading at maturity. Corolla is white to pale lavender, tubular, bilabiate, small, 5-10 mm long, tube about 2-4 mm longer than calvx; 2-lipped, upper lip erect,

medially notched, laterally reflexed, lower lip spreading, 3-lobed with middle lobe larger. Flowers are arranged perfect. Style included in corolla tube. Stamens are arranged in 4, didynamous, lower pair usually larger; anther sacs divergent; included in corolla tube. Seeds are 4-parted, seed-like nutlets; each nutlet 1seeded, ovoid to oblong, 1-2 mm long, somewhat 3-angled, obtuse or truncate at apex, somewhat reticulate-roughened, brown to black [3].

#### Trichomes

Trichomes are one of the most important characters for identification of the genera and species in taxonomic studies in Lamiaceae [19, 20, 21, 22, 23, 24]. Trichomes show a range of variation within the family. Simple glandular and non-glandular as well as peltate are the most common types of trichomes, but stellate and branched hairs are also characteristic of some genera. Stellate and branched hairs are rather common in subfamily Lamioideae and have been observed in many genera i. e. Marrubium. Ballota, Stachys. Phlomis. Eremostachys and Lagochilus. In Lamiaceae some genera are characterized by stellate trichomes, i. e. in Marrubium & Lavandula. Most of the long branches in stellate hairs are four celled in upper surface in populations of M. vulgare that with altitude increase the number of short branches are increased too (from 7 to 14). The effect of the ecological conditions i.e. arid areas and altitude are important factors for morphological variations and density of trichomes [14].



#### **Anatomical characters**

*M. vulgare* epidermis consists of one layer of large cells. Type of stomata is anomocytic on adaxial surface. Isobilateral mesophyll includes 4-5 layers of long palisade cells adaxially and 1-2 layers of short cells on abaxial surface. Vascular bundles are collateral and surrounded by parenchymatous bundle sheaths [27].

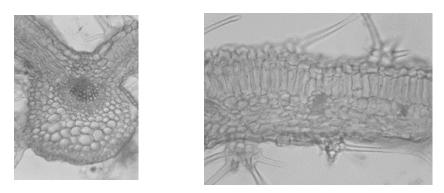
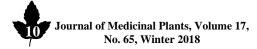


Figure 1- M. vulgare transversal section of leaf (details of mesophyll)



Figure 2- white horehound [https://ast.wikipedia.org/wiki/Marrubium vulgare]



#### Ecology Origin

The genus Marrubium (Lamiaceae) is comprised of about forty species. M. vulgare is native to Asia (Afghanistan, Armenia. Azerbaijan, China (Xinjiang), Cyprus, Iran, Kazakhstan, Lebanon, Russian Federation (Ciscaucasia), Syria, Turkey, Turkmenistan, Uzbekistan into Pakistan), Europe (Albania, Belgium, Austria, Belarus, Bulgaria, Czechoslovakia, Denmark, Estonia, England, France including Corsica, Greece including Crete, Hungary, Italy including Sardinia and Sicily, Latvia, Lithuania, Netherlands, Poland, Portugal, Russian Federation Romania, (southwest European areas), Spain including Baleares, south Sweden, Switzerland, Ukraine including Krym, Yugoslavia), and northern Africa (north Algeria, north Libya, Morocco, Azores, Madeira Islands, Canary Islands, Tunisia). This plant is being used since ancient as a medicinal plant [2, 3].

#### Hg absorption from environment

Mercury (Hg) is an environmental pollutant which is mainly supplied via anthropogenic sources to the soil. It is harmful because of its toxicity, mobility, bioaccumulation, methylation process and transport in the atmosphere [26]. Recent studies have shown that *M. vulgare* can absorb high Hg from soil. Moreno-Jimenez et al. have shown the plant has a high resistance to Hg and is able to extract around 10–30 g Hg ha–<sup>1</sup> year–<sup>1</sup> in aerial parts, so can be a good candidate for Hg phytoremediation of contaminated soils [27].

## Cultivation

Seeds from a specific location seem to have location-dependent germination requirements,

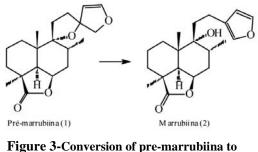
with dormancy differing across continents, and even between populations. After collection of the mature M. vulgare seeds in October, germination rate was less than 35% at trial temperatures between 10-30°C, with the majority of germination occurring between 1826°C. Following 1 month of storage under 3 sets of conditions (26°C-dry, 0°C-dry, 0°Cmoist), 78% germination occurred for the seeds which have been kept at 32°F-moist (0°C). It took 3 months of dry storage at 26°C for 80% germination to occur. Seeds stored under 0°C needed 4 months of storage to reach 80% germination. Some studies have shown that germination rates of un-stratified seeds were highest when temperatures fluctuated at least 15°C diurnally when tested at intervals over a year. Optimum temperature regimes of un-stratified seeds were 15/40°C and 20/40°C. It was also found that the seeds of *M. vulgare* are poor germinators at very cold temperatures in seedbeds. Cold and moist stratification for 4-8 weeks enhanced the germination rate over a wide range of temperatures, with lower germination rates if stratification period was shorter or longer as several responses to temperature regimes were observed between populations from differing locations. Crops grow appropriately in well-drained, neutral to alkaline soil in sun. M. vulgare generally flowers early in the spring, readily foraged by bees for the nectar. It has been reported that this plant also has the potential of selffertilization, although there is a lack of adequate researches to identify the seeding potential by self-pollination. Plants are cut when are in flowering stage and used fresh or dried [3, 28].

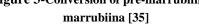


#### Phytochemical components *M. vulgare* and other species in Iran

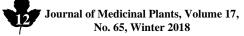
Prior to the introduction of chemical medicines, man relied on the healing properties of medicinal plants [29]. The knowledge of herbal remedies in traditional cultures has contributed significantly to the development of the use of drugs derived from plants, considering their widespread use, with 80% of the world's population relying on such medicines for their health care [2]. The Phenolic acids, caffeic acid, and rosmarinic acid, are common constituents of the family Lamiaceae. Forty percent of the species of Lamiaceae family are thought to contain compounds that possess aromatic properties. Caffeic acid plays a central role in the biochemistry of this family. Previous phytochemical studies have also showed the presence of alkaloids, lactones, steroids, flavonoids, tannins, phenylpropanoid esters, vitamin C and diterpenoids in M. vulgare [2, 30, 31, 32, 33]. Marrubium is an important medicinal plant in Iranian medicine with 10 species. The genus is known to produce many diterpenoids such as marrubiina (Figure 3), identified in 1842, which was the first diterpenoid and major compound to be isolated and characterized from M. vulgare leaves. Marrubiin exists in high concentrations in important Lamiaceae many traditionally species and has demonstrated excellent pharmacological properties with high safety margins in different inflammation models [2, 30, 34]. Moreover, some studies demonstrated the considerable antioxidant activity of *M. vulgare* is associated with the presence of marrubiin along with phenolics and flavonoids exerting a synergistic effect [34]. Table 1

illustrates the main components (percentage up to 1%) of various species of *Marrubium*.






There are several studies about the species components and their percentages that are related to several factors such as collection time, drying conditions, altitude, soil, climatic geographic factors. The chemical and compositions of *M. vulgare* essential oil from various origins have been the subject of many studies. For example the major constituents of M. vulgare essential oil grown in Egypt from the aerial parts were carvacrol,  $\beta$ - phellandrene and carvyl acetate with 36.28, 15.49, 11.52 percentage respectively [50]. While the major composition of the essential oil obtained from the dried flowering aerial parts of M. vulgare from Iran were  $\beta$ -bisabolene (20.4%),  $\delta$ cadinene (19.1%) and isocaryophyllene (14.1%). In Tunisia, the main constituents of M. vulgare essential oil were y-Eudesmol (11.93%), β-Citronellol (9.90%), Citronellyl formate (9.50%) and Germacrene-D (9.37%) [46]. From Poland E-Caryophyllene, Germacrene D, Carvacrol and  $\delta$ -Amorphene were the main components of M. vulgare essential oil [42]. Germacrene D and Caryophyllene oxide are two dominant components of the oils obtained from other



Scientific name Components	M. anisodon	M. astracanicum	M. cunculum	M. cordatum	M. crassidens	M. duabense	M. parviflorum	M. persicum	M. propinquan	M. valgare
Monoterpeac hydrocarbon (MH)										
a-Pinene [5,39,41,43,44,47]		1.0		•	IJ	1.8, 1.2 -	1.9	1.8 4.6		6.64
a-Terpineol [45]		•		1		10.78				
y-Terpineol [43]	,									1.39
a-Thujone [46,47]		•					•			2.29, 2.45
1,8-Cincole [43,46,47]		,			•	•	,			3.75.8.17
Camphene [47]					÷		•	×		3.12
Campbor [47]										1.03
Carvacrol [18,44]		•	2.3	•		*		*	1	14.95
Citronella [2,36,37,38]	•	16,9								
Eugenol [5,43]				•					-	1.3, 2.91
Geijerene [5]	•	5	*	and	*		23			
Geraniol [47]		•	•			10				3.70
Geranyl formate [46,47]	•		×							6.25, 6.02
Limonene [5,41,42,44,45]					1,6	33.53	3.2	2.5		0.4, 1.53
Linalool [18]	5		1.6		i.			æ		•
Myrcene [44]		1.7								
p-Cymene [43]			•				•			4.76
Piperitone [43]							,			2.11
Pregejerene [44]		1.0		•					-	
Sabinene [41]					Y			1.3		
'Ihymol [2,36,37,38]		10.6					•			
mans-p-Menda-2-en-1-o1 [45]	e					1.08		•		
trans-(3- damascenone [44]		1.1						•		
β-Circonellol [46]	•	•2								9,90,8,
β- Pinene [5]		,				*	2.4			2.4
[3-Ionone [43]	•							•		1.16
β-Thujene [S0]										2.93
y-Terpinene [42,43]		•	•			-	1			1.75, 2.62
			Diter	Diterpene alcohol (DO)	00)					
1 1 1 1 1 1 1 1 1 1 1 1 1 1 1 1 1 1 1 1	6,095		4.024					•	5.552	

Ahvazi & et al.

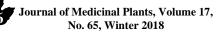
Scientific name Components	M. anisodon	M. astracanicum	М. сипеаtum	M. cordatum	M. crassidens	M. duabense	M. parviftorum	M. persicum	M. propinqum	M. vulgare
Sclareol [40]			2.266							
			Sesquiter	Sesquiterpene hydrocarbon(SII)	thon(SII)					
α- Bergamoten [44]					1.3					
8 -Cadinene [5,44]	•				1.9					2.1
r-Cadinene [5]										2.5
α-Copaene [5,44]					1.3	1.59	0.8			3.4
(E)- B-Farnesene [5,43]							2.0			8.3, 11.39
a-Humulene [2,36,37,38]		33.7								
(Z)-B-Farnesene [42]										3.95
1-Selinene [40]					•				6.596	
Bicycloclemene [40,44]	2.501		3.367		1.0					
Bicyclogermacrene [2.39,40,41,44,45]	7.797	611	37.9, 10.82, 5.2		1.9, 14.2	6.01	14.640, 26.3	1.3	3.756	
E-Nerolidol [42]										4.52
Germacrene - D [2,5,18,40,41,42,44,46,47]	5.569	23.4	24.1%, 7/708, 15.6		2.6, 14.2		10.434, 21.5	10.5	10.985, 15.8	9.7, 20.23, 10, 9.37, 10
Ledene [44,47]					2.9					5.15
[]- Elemene [44]					1.6					
[-Bisabolene [5,44]					2.1					25.4
[]-bourbonene [40,42,44]			2.341		1.4				•	2.18, 1.80
[]-Caryophyllene [2.5,18,36,37,38,39,41,43,49]		13.1	5.2		3.8		15.6	7.4	20.1	32.19
B-Cubebene [43.47]										3.30, 1.08
ß-Famesene [2, 39,41]					1.5					
B-Sesquiphellandrene [40]							14.640			
&-Amorphene [42]										10.22
			Oxygenate	Ovygenated sesquiterpenene (SO)	nene (SO)					
(+)-spathulenol [40]	2.745		7.051		•		9.117		3.678	
I-Bisabolol [40,41]	2.064							1.7		
Caryophyllene oxide [2,36,37,38,39,40,41,42,43,44,45]	2.247	35.8	3.048		3.4 , 4.6	1.00	2.811	2.1	3.174	2.33.4.06
Cis-Nerolidat [5]										53



-				AND ADDRESS OF ADDRESS OF						
Scientific name Commonents	M. anisodon	M. astracanicum	M. cuncatum	M. cordutum	M. crassidens	M. duohense	M. pariflorum	M. persicum	M. M.	M. vulgare
epi-Globulol [45]						1.16				•
Furnesol [5]										43
Furan-2-cne,4-phenyltetrahydro [47]							*			1.44
Globulot [44]		1.3								•
Nerolidol [40]	2.211									•
Spathulenoi [2,36,37,38,44,45]		6.8			5.6	1,08				•
T-Cadinol [44]		•			1.0					
T-Muuroloi [44]		1.3		×						•
ViridiDorol [44]		1.1								
a-Cadinol [42]										2.63
r-Eudesmol [46,47]					•		•			11.93, 11
			Non	Non-terpenoids (NT	(1)					
α-Tolualdehyde [41]								2.4	•	
1.2-Benzendicarboxylic acid [44]		1.8								•
1-Octadecanol [40]		•	2.923					•	•	•
1-Octen-3-ol [39,45]					2,8	1.3				•
1-Tridecene [40]	3.348			•				*		•
2-Pentadecanol [40]	2.198			•				•		•
2-Pentadecanone [40]	•		241			4	1661	•		
2-Pentadecanone,6,10 [45]						1.74				•
3-Octanol [45]						3.32		6.1	43.8	•
4-Oxo-7-Isodamascol [40]								1	4.296	
6,10,14-Trimethyl-2- Deserves 1401		•			,		•	ł	5.093	•
9.12-Octubezhélenois acid [40]									5.221	
Acetonhenone [41 48]	,				15.8			14.6		
Artemisia acetate [40]					,		3.861			•
Citronellyl formate [46.47]										9,50,10
Cvelononsiloxane [47]									•	43
Doceane [39,40]			9.0		7.2		•			
Dockcanal [45]					3	2.53				
Geranyl tiglate [47]							-		•	2.1
Hotson [32]										426

Ahvazi & et al.

Scientific name Components	M. anisodon	M. astrucanicum	M. cuncatum	M. cordatum	M. crassidens	M. duabense	М. parviflorит	M. persicum	M. propingum	M. vulgare
fexa hydro famesyl acetone [44]		1.0								•
lexacosane [39]					2.0					•
[lexadecane [40,45]	2.284					0.94				
Hexadecanoic acidb [5]	•									3.2
Hexabydrofamesyl acetone [40,41]			1.9					2.9		
Methyleyclopenture [2,36,37,38]		15.5								8
M-tolualdehyde [41,48]					23.3			1.9.1		1.0
Neryl acetate [47]	•									3.41
n-Heptane [2,36,37,38]		7.4								-
N-hexadecanol [40]	6.483		13,566				5.886			
n-Nonane [39,41]					2.1			1.6		
Nonacosane [39,41]					13.1			2.3		4
N-Trimethylsilyl trifluoroacetamide [46]				•			•	×	•	2,35
Octacosane [39,41]					1.9			1.1		
Oleyi alcohol [40]			2.886							
o-Tohaldehyde [41]								3.5		•
Oxygenated sesquiterpenene [2]		13.4			4.3					*
Palmitic acid [40,45]						4.13	*		14.425	*
Pentacosane [40]	4.821		2.380							
Pentadecanol [40]			5.173							3
Pyrocatechol [2]				-						*
Schareoloxide [40]	•								4.143	*
Sesquiterpere hydrocarbon [2]		72.3			11.9	4				•
Tetracysane [40]			3.470							•
Tetradecunal(45)		100				0.94				
trans-chrysanthemal [40]	9.287									
Tricyclene [5]				¥		4		•		3.8
Tridecanedial [40]	2.223			-						
Warburganal [40]					•				3.331	•
p-Methoxyacetophenone [18]	•		5.4	0.0	*	4				-
Geranyi linalooi [43]		•	¥	4						2.58
Renzyl henzaste [43]										1,08



plant species of the genus *Marrubium*. Comparison of different studies confirms that the differences in the volatile composition of the plants could be attributed to genetic (genus, species, and ecotype), chemotype, distinct environmental and climatic conditions, seasonal sampling periods, geographic origins, plant populations, vegetative plant phases, soil, climate, extraction and quantification methods [43].

#### Biological activity of M. vulgare

Marrubiin, a furane labdane diterpene, is the main analgesic compound present in M. vulgare. It was mentioned that Marrubiinic acid is a derivative component of Marribin, which exhibited significant analgesic effect against the writhing test in mice. In addition, Marrubiinic acid showed better activity and excellent yield, and its analgesic effect was confirmed in other experimental models of pain in mice. The results showed that Marrubiinic acid could be used as a model to obtain new and more potent analgesic drugs [51]. Many researchers have indicated the multifaceted therapeutic activities of M. vulgare, which some of them are given below.

#### **Anti-diabetic activity**

In a study, an aqueous extract of *M. vulgare* showed anti-diabetic activity and effects on body weight properties [52]. In another study, an infusion of *M. vulgare* exhibited a decline in blood glucose levels by 50% and more than 60% concentrations of 100 mg/kg, 200 and 300 mg/kg respectively, as well as a significant lowering of total lipids, triglycerides

and total cholesterol levels in treated animals [51]. Ghlissi et al. mentioned that hypoglycemic effect and the improvement of hepatorenal damage by *M. vulgare* infusion on alloxandiabetic rats may in part be due to its antioxidant activity [54]. Some references have mentioned that *M. vulgare* is also used for the treatment of type 2 diabetes, hypercholesterolaemia and hypertension [54, 55].

#### Anti-bacterial activity

It was shown that the ethanol extract and the essential oil of *M. vulgare* had inhibitory effect against most Staphylococcus aureus isolates plates. The least MIC value of the extract M. vulgare was 2.5 mg/mL and the highest MIC value of the essential oil M. vulgare was 2.5 mg/mL [47]. Whereas, the essential oil of *M. vulgare* was effective on antibiotic resistance Klebsiella pneumoniae strains [58]. Another study showed that the essential oil of *M. vulgare* inhibited the growth of Gram (+) and Gram (-) bacteria (Listeria monocytogene, Pseudomonas aeruginosa, Agrobacterium tumefaciens and Salmonella enterica), along with IC50 and MIC values ranging from 0.1-15 µl/ml, respectively [57]. It was reported that the total phenolic and flavonoid contents of this plant have an antibacterial efficacy on Candida albicans (yeast) [58]. In Morocco, the leaves and flowering tops of M. vulgare are used for diabetes treatment [55].

#### Anti-oxidant activity

Medicinal plants are a source of a wide variety of natural antioxidants. A significant radical scavenging effect of *M. vulgare* was



reported by Fadel et al. [49]. In a study about the antioxidant potential of some Morocco medicinal plants the finding showed that phenolics in *M. vulgare* provided a substantial antioxidant activity [55].

## Gastroprotective activity

It was reported that the extract of *M. vulgare* and marrubiin displays antiulcer activity and this effect can be partly attributed to the isolated diterpene [59].

## **Respiratory tract infection**

Horehound has been used as an expectorant cough remedy since ancient Egyptian times [60]. Several usage of *M. vulgare* such as respiratory catarrh, acute and chronic bronchitis, whooping cough has been reported by Spiteri M. [54]. The leaves and flowering tops of *M. vulgare* are also used for bronchitis treatment in Morocco [55].

## Traditional medicine (Ethnobotany)

Years ago, humans have relied on nature for their basic needs for the production of food stuff. shelters. clothing, means of transportation. fertilizers. flavors. and fragrances, and not the least, medicines. Indigenous people have been using the unique approach of their traditional system of medicine for centuries [61]. Medicinal plants are the "backbone" of traditional medicine, which means more than 3.3 billion people in the less developed countries utilize medicinal plants on a regular basis. There are nearly 2000 ethnic groups in the world, and almost every group has its own traditional medical knowledge and experiences [29]. M. vulgare as the most representative species has several



Journal of Medicinal Plants, Volume 17, No. 65, Winter 2018 traditional such uses as expectorant. antispasmodic properties, antiasthmatic, antiinfective agent and externally, it has been used to treat ulcers and wounds [31]. The plant is reported to possess hypoglycemic, antihypertensive, analgesic, anti-inflammatory, antioxidant, and antibacterial activities [30]. S. Dall'Acqua et al. has mentioned some of the traditional usage of the leaves of the plant such as Maltese fever, malarial fever, asthma, diaphoretic, dental abscesses, expectorant, emmenagogue. cirrhosis. hepatopathy, stomachic and dysmenorrhea. sedative. antipyretic and stomach disorders [62]. In a recent study about the antioxidant capacity and phenolic contents of some of the Mediterranean medicinal plants some of the traditional uses of *M. vulgare* such as treatment of gastroenterical and respiratory diseases, antinociceptive, anti-inflammatory, hypoglycemic and insecticidal effects were Tonic, aromatic, expectorant, mentioned. diaphoretic and diuretic activities have also been stated [63]. M. vulgare is used in folk medicine in Europe, Pakistan, Brazil, and Tunisia to treat respiratory infections, including bronchitis, coughs and asthma [30].

# *M. vulgare* in Iranian Traditional Medicine

The crude extract of *M. vulgare* is widely used as antihypertensive in traditional medicine [50]. *M. vulgare* (Horehound, hoarhound) is one of the medicinal plants which is used in the treatment of stomach tonic, arrhythmia, asthma, jaundice, pulmonary diseases and liver disorders in Iranian traditional medicine [10, 64, 65]. In Alamut region of Ghazvin province in Iran the plant are used traditionally for asthma, catarrh, cough, typhoid fever by the indigenous people [66].

#### **Other effects and Medicinal uses**

The medicinal properties of *M. vulgare* have been reported by many studies as follow: inflammatory and anti-oedematogenic effect [67], pulmonary affections and expectorant [68], source of natural antioxidants and increase of the anti-atherogenic potential of HDL (high-density lipoprotein) [69], cytotoxic activity [70], hepatoprotective activity [71], reducing the elevated blood glucose level and lipid profile of streptozotocin (STZ)-induced-diabetic rats [72], anti-tyrosinase effects [73],

## References

**1.** Bräuchler C, Meimberg H, and Heubl G. Molecular phylogeny of Menthinae (Lamiaceae, Nepetoideae, Mentheae)– taxonomy, biogeography and conflicts. *Molecular Phylogenetics and Evolution* 2010; 55: 501 - 23.

**2.** Meyre-Silva C and Cechinel-Filho V. A review of the chemical and pharmacological aspects of the genus Marrubium. *Current Pharmaceutical Design* 2010; 16: 3503 - 18.

**3.** Halvorson W L GP. USGS weeds in the west project: status of introduced plants in southern Arizona Parks, Factsheet for *Marrubium vulgare* L., U.S.G.S.N.P. Service., Editor. 2003, U.S. p. 2-24.

**4.** Blumenthal M, Goldberg A and Brinckmann J., Herbal Medicine. Expanded Commission E monographs. 2000, Integrative Medicine Communications.

hepatoprotective properties [71], antispasmodic [74], poor digestion, loss of appetite, bloating and flatulence, treatment of diarrhoea, jaundice and painful menstruation. Additionally, externally is used for treatment of ulcers, skin damage, mouth and throat infections [54].

## Conclusion

Since metabolic diseases count as the main dilemma in societies, so paying attention to the traditional medicine and medicinal plants for their treatment seems necessary. This study gives support to the traditional use of *M. vulgare* as a multipurpose herbal medicine and may justify its use in folk medicine.

**5.** Khanavi M, Ghasemian L, Motlagh EH, Hadjiakhoondi A, and Shafiee A. Chemical composition of the essential oils of Marrubium parviflorum Fisch. & CA Mey. and *Marrubium vulgare* L. from Iran. *Flavour and Fragrance J.* 2005; 20: 324-6.

**6.** Spiteri M, Herbal Monographs including Herbal Medicinal Products and Food Supplements. 2011, Print Right Ltd, Qormi.

7. Mozaffarian V, A Dictionary of Iranian Plants Names. *Farhang-e-Moaser, Tehran, Iran.* 2003. (In Persian). PP: 338-339.

**8.** Davis PH, Flora of Turkey and the east Aegean islands. Vol. 10. 1965, Edinburgh University Press.

**9.** Amini A, Illustration Dictionary of Therapeutic Plants and Their traditional usage in Kurdestan. (13ed). ed. 2007, Iran. Aram Ghostar Press.



**10.** Samsam M., Medicinal Plants and Iranian pharmacology. Iran. Chahar Bag Isfahan Press. 2009, pp: 158, 92-93-208, 12, 25, 75, 419, 23, 601, 36, 991, 1012, 53.

**11.** Ghahreman A and Okhovvat AR. Matching the old medicinal plant names with scientific terminology. 2004, University of Tehran Press.

**12.** Dini M, Navaei NP, Dokht M, Faker Baher Z, Qasemi MH and Tavakkoli HO-L. Investigation of Various common names of plants Used in traditional Medicine. 2002.

**13.** Zahedi E., Botanical dictionary scientific names of plants in English, French, German, Arabic and Persian languages. Iran. University of Tehran Iran. 1997, p: 117.

**14.** Ahvazi M, Jamzad Z, Balali G and Saeidi H. Trichom micro-morphology in Marrubium L. (Lamiaceae) in Iran and the role of environmental factors on their variation. Iran. *J. Bot.* 2016; 22 (1): 39-58.

**15.** Khaled-Khodja N, Boulekbache-Makhlouf L and Madani K. Phytochemical screening of antioxidant and antibacterial activities of methanolic extracts of some Lamiaceae. *Industrial Crops and Products* 2014; 61: 41-8.

**16.** Jamzad Z. Flora of Iran, No. 76: Lamiaceae. *Ministry of Jihad-e-Agriculture, Research Institute of Forests & Rangelands Press, Iran.* 2012, P: 378 - 405.

**17.** Rechinger K. Labiatae In: Flora Iranica, No. 150, Akademische Druch-u. Verlagsanstat, Austria. 1982.

**18.** Grassia A, Senatore F, Arnold NA, Bruno M, Piozzi F, Rigano D and Formisano C. Chemical composition and antimicrobial activity of the essential oils from aerial parts of two *Marrubium* sp. (Lamiaceae) growing wild in Lebanon. *Polish Journal of Chem.* 2006; 80: 623-8.

**19.** Akgül G, Ketenoğlu O, Pinar NM, and Kurt L. Pollen and seed morphology of the genus *Marrubium (Lamiaceae) in Turkey. Ann. Bot. Fennici.* 2008; 45: 1-10.

20. Azizian D and Cutler D. Anatomical, cytological and phytochemical studies on Phlomis L. and Eremostachys Bunge (Labiatae). *Bot. J. Linn. Soc.* 1982; 85: 249-81.
21. Marin M, Budimir S, Janosevic D, Marin P, Duletic-Lausevic S and Ljaljević-Grbić M. Morphology, distribution, and histochemistry of trichomes of *Thymus lykae* Degen & Jav.(Lamiaceae). *Arch. Biol. Sci.* 2008; 60: 667-72.

**22.** Osman A. Trichome micromorphology of Egyptian *Ballota* (Lamiaceae) with emphasis on its systematic implication. *Pak. J. Bot.* 2012; 44: 33-46.

**23.** Serpooshan F, Jamzad Z, Nejadsattari T and Mehregan I. Taxonomic significance of nutlet and leaf charracters in Hymenocrater, Nepeta sect. Psilonepete and Lophanthus (Nepetinae, Nepetoideae: Lamiaceae). *Iran. J. Bot.* 2014; 20 (1): 80-95.

**24.** Seyedi Z and Salmaki Y. Trichome morphology and its significance in the systematics of Phlomoides (Lamiaceae; Lamioideae; Phlomideae). *Flora-Morphology*, *Distribution, Functional Ecology of Plants* 2015; 213: 40-8.

**25.** Naidu A and Shah G. Observation on the cotyledonary stomata and trichomes and their ontogeny in some genera of Lamiaceae. *Phyton* 1981; 21: 137-52.

**26.** Rodriguez L, Lopez-Bellido F, Carnicer A and Alcalde-Morano V. Phytoremediation of mercury-polluted soils using crop plants. *Fresenius Environmental Bulletin* 2003; 12: 967-71.



**27.** Moreno-Jimenez E, Gamarra R, Carpena-Ruiz R, Millán R, Penalosa J and Esteban E. Mercury bioaccumulation and phytotoxicity in two wild plant species of Almaden area. *Chemosphere* 2006; 63: 1969-73.

**28.** Bown D, Encyclopedia of herbs and their uses, Dorling Kindersley, 1995, London.

**29.** Ahvazi M, Khalighi-Sigaroodi F, Charkhchiyan MM, Mojab F, Mozaffarian V-A and Zakeri H. Introduction of medicinal plants species with the most traditional usage in Alamut region. *I.J. P. R.* 2011; 11: 185-94.

**30.** Masoodi M, Ali Z, Liang S, Yin H, Wang W, and Khan IA. Labdane diterpenoids from *Marrubium vulgare*. *Phytochemistry Letters* 2015; 13: 275-9.

**31.** Dendougui H, Seghir S, Belloum Z, Benayache F, Leon F, Brouard I, Bermejo J and Benayache S. A new labdane diterpene and other constituents from *Marrubium deserti* Noe ex coss. *Rec. Nat. Prod.* 2011; 5: 300-4.

**32.** Sahpaz S, Garbacki N, Tits M, and Bailleul F. Isolation and pharmacological activity of phenylpropanoid esters from *Marrubium vulgare*. *Journal of Ethnopharmacol*. 2002; 79: 389-92.

**33.** Gruenwald J. BT, Jaenicke Ch., *PDR for Herbal Medicines*. Forth edition. ed. 2000: Medical Economics Company. pp: 401.

**34.** Yousefi K, Hamedeyazdan S, Torbati M, and Fathiazad F. Chromatographic Fingerprint Analysis of Marrubiin in *Marrubium vulgare* L. via HPTLC Technique. *Advanced Pharmaceutical Bulletin* 2016; 6: 131.

35. Souza GHBd, Mello JCPd, and Lopes NP, *Farmacognosia: coletânea científica.* Forth edition. 2011, Ouro Preto: UFOP. pp: 133-134.
36. Z. Baher Nik and M. Mirza. *Composition of the Essential Oil of Marrubium astracanicum* Jacq. *Journal of Essential Oil*

Res. 2003; 15 (5): 342 - 343.

**37.** Javidnia K., Miri R., Soltani M. Khosravi A. R. Constituents of the Essential Oil of *Marrubium astracanicum* Jacq. from Iran. *Journal of Essential Oil Res.* 2007; 19 (6): 559-561.

**38.** Morteza-Semnani K and Saeedi M. The essential oil composition of *Marrubium astracanicum* Jacq. from Iran. *Journal of Essential Oil Bearing Plants* 2004; 7 (3): 239-242.

**39.** Hamedeyazdan S, Asnaashari S and Fathiazad F. Characterization of Non-Terpenoids in *Marrubium crassidens* Boiss. Essential Oil. *Adv. Pharm. Bul.* 2013; 3 (2): 429-432.

**40.** Shafiey Dastjerdi L, Mazoji A and Pourfarzaneh T. Characteristic of some Marrubium species essentials oil components in Iran. *Recognition and Application of Medicinal Plants* 2009; (2) 2: 75-83.

**41.** Hamedeyazdan S, Fathiazad F and Asnaashari S. Chemical Composition of the Essential Oil from *Marrubium persicum* C. A. Mey. (Lamiaceae). *Pharmaceutical Sciences* 2013; 19 (2): 35-38.

**42.** Zawislak G. Chemical composition of essential oils of *Marrubium vulgare* L. and *Marrubium incanum* Desr. grown in Poland. *Chemi. J.* 2012; 23 (2): 136 - 140.

**43.** Essential oil composition of *Marrubium vulgare* L. from Iran. Golparvar AR., Hadipanah A., Mehras Mehrabi A., Armin A. *Journal of Herbal Drugs* 2015; 6 (1): 1-5.

**44.** Teimori M, Khavari-Nejad R.A, Yassa N and Nejadsateri T. Analysis of the essential oil of *Marrubium crassidens* Bioos. and *M. asteracanicum* Jacq. *J. Applied Sci.* 2008; 8 (9): 1793-1795.



**45.** Golmakani H, Rabbani Nasab H, Sharifan M, Kamali H.and Yadollahi A. The Essential Oil Composition and Antibacterial Activity of *Marrubium duabense* Murata from North Khorassan Province, Iran. *Journal of Essential Oil Bearing Plants* 2016; 19 (4): 963 - 971.

**46.** Kadril A, Zarai Z, Bekir A, Gharsallah N, Damak M and Gdoura R. Chemical composition and antioxidant activity of *Marrubium vulgare* L. essential oil from Tunisia. *African Journal of Biotechnol.* 2011; 10 (19): 3908-3914.

**47.** Bokaeian M, Saboori E, Saeidi S, Niazi A.A, Amini-Borojeni N, Khaje H and Bazi S. Phytochemical Analysis, Antibacterial Activity of *Marrubium vulgare* L against *Staphylococcus aureus* in vitro. *Z.J.R.M.S.* 2014; 16 (10): 60-64.

**48.** Baher Nik Z, Mirza M and Shahmir F. Essential oil of *Marrubium cuneatum* Russell and its secretory elements. *Flavour Fragr. J.* 2004; 19 (3): 233 - 235.

**49.** Fadel H, Benayache F and Benayache S. Antioxidant properties of four Algerian medicinal and aromatic plants *Juniperus oxycedrus* L., *Juniperus phoenicea* L., *Marrubium vulgare* L. and *Cedrus atlantica* (Manetti ex Endl). *Der Pharmacia Lettre*, 2016; 8 (3):72-79.

**50.** Hussein A.H, Said-Al Ahl, Ahmed S.H. Gendy, Abeer A. Mahmoud, Hanaa F and Mohamed Y. Essential Oil Composition of *Marrubium vulgare* L. Cultivated in Egypt. *Int. J. Plant Sci.* 2015; 4: 138-141.

**51.** Meyre-Silva C, Yunes R.A, Schlemper V. Campos-Buzzi F and Cechinel-Filho V. Analgesic potential of marrubiin derivatives, a bioactive diterpene present in *Marrubium vulgare* (Lamiaceae). *IL Farmaco*. 2005; 60: 321–326. **52.** Boudjelal A, Henchiri C, Siracusa L, Sari M and Ruberto G. Compositional analysis and in vivo anti-diabetic activity of wild Algerian *Marrubium vulgare* L. infusion. *Fitoterapia* 2012; 83: 286 - 292.

**53.** Ghlissi Z, Atheymen R, Sahnoun Z, Zeghal K, Mnif H and Hakim A. The Effect of *Marrubium vulgare* L. on Hyperglycemia-Mediated Oxidative Damage in the Hepatic and Renal Tissues of Diabetic Rats. *International Journal of Pharma and Chemical Res.* 2015; 1 (2): 97-106.

**54.** Spiteri M. Herbal Monographs including Herbal Medicinal Products and Food Supplements. Department of Pharmacy, University of Malta 2011, P: 92.


**55.** Moussaid M, Elamrani A.A, Berahal Ch, Moussaid H. Bourhime N and Benaissa M. Evaluation of the Antioxidant Potential of Some Morocco Medicinal Plants. *Global J. Pharmacol.* 2011; 5 (3): 153 - 158.

**56.** Dehbashi Z, Mazaheri M, Saeedi S, Sabbagh S.K. Antibacterial activity of *Marrubium vulgare* L. against antibiotic resistance *Klebsiella pneumoniae* strains. *Advanced Herbal Medicine* 2015; 1 (3): 9-14.

**57.** Abadi A and Abdellatif F. Antibacterial and Antioxidant Activities of *Marrubium vulgare* Essential Oil Cultivated in Eastern Algeria. *International Journal of Chemical Studies* 2013; 1 (2): 32-38.

**58.** Soumia K, Tahar D, Lynda L, Saida B, Chabane Ch and Hafidha M. Antioxidant and antimicrobial activities of selected medicinal plants from Algeria. *Journal of Coastal Life Medicine* 2014; 2 (6): 478 - 483.

**59.** Oliveira A.P, Santin J.R, Lemos M, Klein Junior L.C. Couto A.G, Bittencourt Ch.M.D.S, Filho V.C. and Andrade S.F.D. Gastroprotective activity of methanol extract



and marrubiin obtained from leaves of *Marrubium vulgare* L. (Lamiaceae). *J.P.P.* 2011; 63: 1230 - 1237.

**60.** Blumenthal M, Goldberg A, Brinckmann J. Herbal Medicine: Expanded Commission E Monographs. *American Botanical Council.* 2000; Newton, 233 - 236.

**61.** Karunamoorthi K, Jegajeevanram Κ. Vijavalakshmi J and Mengistie E. Traditional Plants: Source Medicinal Α of Phytotherapeutic Modality Resourcein Constrained Health Care Settings. Journal of Evidence-Based Complementary & Alternative Medicine 2013, 18 (1): 67-74.

**62.** Acqua S.D, Cervellati R, Loi M.C and Innocenti G. Evaluation of in vitro antioxidant properties of some traditional Sardinian medicinal plants: Investigation of the high antioxidant capacity of *Rubus ulmifolius*. *Food Chem.* 2008; 106: 745 - 749.

**63.** Amessis-Ouchemoukh N, Madani K, L.V. Fale P, Serralheiro M.L and Eduarda M. Araujo M. Antioxidant capacity and phenolic contents of some Mediterranean medicinal plants and their potential role in the inhibition of cyclooxygenase-1 and acetylcholinesterase activities. *Industrial Crops and Products* 2014; 53: 6 - 15.

**64.** Bahmanyar A and Mahbobi Ardekani H. Movafgh-Aldin. *Abomansor Ali Alheravi*. Tehran University Press (1ed). Iran. 1967, P: 244.

**65.** Momen Tonekaboni S.M. *Tohfat-Alhakim.* Nashre Shahre Tehran. Iran. 2007, P: 321.

**66.** Ahvazi M, Mozaffarian V, Nejadsatari T, Mojab F, Charkhchiyan M.M, Khalighi-Sigaroodi F and Ajani Y. Medicinal Application of Native Plants (Lamiaceae and Rosaceae Family) in Alamut Region in Gazvin Province. *J. Med. Plants* 2007; 6 (24): 74 - 84.

**67.** Stulzer H.K, Tagliari M.P, Zampirolo J.A, Cechinel-Filho V and Schlemper V. Antioedematogenic effect of marrubiin obtained from *Marrubium vulgare*. *Journal of Ethnopharmacol*. 2006; 108: 379 - 384.

**68.** Molina-Salinas G.M, Ramos-Guerra M.C, Vargas-Villarreal J, Mata-Ca'rdenas B.D, Becerril-Montes P and Said-Fernandeza S. Bactericidal Activity of Organic Extracts from Flourensia cernua DC against Strains of *Mycobacterium tuberculosis. Archives of Medical Res.* 2006; 37: 45 - 49.

**69.** Berrougui H, Isabelle M, Cherki M and Khalil A. *Marrubium vulgare* extract inhibits human-LDL oxidation and enhances HDL-mediated cholesterol efflux in THP-1 macrophage. *Life Sciences* 2006; 80: 105 - 112.

70. Nawal H.M and Atta E.M. Cytotoxic and Antioxidant Activity of Marrubium vulgare and its Flavonoid Constituents. 2nd International Conference on Chemical, Environmental and Biological Sciences (ICCEBS 2013). 2013, 17-18, Dubai (UAE).

**71.** Akther N, Shawl A.S, Sultana S, Chandan B.K and Akhter M. Hepatoprotective activity of *Marrubium vulgare* against paracetamol induced toxicity. *Journal of Pharmacy Res.* 2013; 7: 565 - 570.

72. Azzi R. Lahfa F and Djaziri R. Phytochemical, antihyperglycemic and antihyperlipidemic study of crude hydroalcoholic extract of aerial parts of Marrubium vulgare L. in normal and strptozotocin induced-diabetic wistra rats. *IJPSR* 2014; 5 (5): 2006 - 2013.

**73.** Namjoyan F, Jahangiri A, Azemi M.E, Arkian E and Mousavi H. Inhibitory Effects of *Physalis alkekengi* L., *Alcea rosea* L., *Bunium persicum* B. Fedtsch. and *Marrubium vulgare* L. on Mushroom Tyrosinase. *Jundishapur J*.



*Nat. Pharm. Prod.* 2015; 10 (1): 233 - 56. **74.** Schlemper V, Ribas A, Nicolau M and Cechinel Filho V. Antispasmodic effects of hydroalcoholic extract of *Marrubium vulgare* on isolated tissues. *Phytomedicine* 1996; 2: 211-216.

